Chapter 12

Network Flow

By Sariel Har-Peled, December 7, 2009[©]

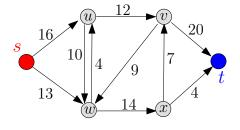
12.1 Network Flow

We would like to transfer as much "merchandise" as possible from one point to another. For example, we have a wireless network, and one would like to transfer a large file from *s* to *t*. The network have limited capacity, and one would like to compute the maximum amount of information one can transfer.

Specifically, there is a network and capacities associated with each connection in the network. The question is how much "flow" can you transfer from a source *s* into a sink *t*. Note, that here we think about the flow as being splitable, so that it can travel from the source to the sink along several parallel paths simultaneously. So, think about our network as being a network of pipe moving water from the source the sink (the capacities are how much water can a pipe transfer in a given unit of time). On the other hand, in the internet traffic is packet based and splitting is less easy to do.

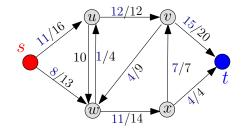
Definition 12.1.1 Let G = (V, E) be a *directed* graph. For every edge $(u \to v) \in E(G)$ we have an associated edge *capacity* c(u, v), which is a non-negative number. If the edge $(u \to v) \notin G$ then c(u, v) = 0. In addition, there is a *source* vertex s and a target *sink* vertex t.

The entities G, s, t and $c(\cdot)$ together form a *flow network* or just a *network*. An example of such a flow network is depicted on the right.



Version: 0.25

[®]This work is licensed under the Creative Commons Attribution-Noncommercial 3.0 License. To view a copy of this license, visit http://creativecommons.org/licenses/by-nc/3.0/ or send a letter to Creative Commons, 171 Second Street, Suite 300, San Francisco, California, 94105, USA.



We would like to transfer as much flow from the source s to the sink t. Specifically, all the flow starts from the source vertex, and ends up in the sink. The flow on an edge is a nonnegative quantity that can not exceed the capacity constraint for this edge. One possible flow is depicted on the left figure, where the numbers a/b on an edge denote a flow of a units on an edge with capacity at most b.

We next formalize our notation of a flow.

Definition 12.1.2 (flow) A *flow* in a network is a function $f(\cdot, \cdot)$ on the edges of G such that:

- (A) Bounded by capacity: For any edge $(u \to v) \in E$, we have $f(u, v) \le c(u, v)$. Specifically, the amount of flow between u and v on the edge $(u \to v)$ never exceeds its capacity c(u, v).
- (B) Anti symmetry: For any u, v we have f(u, v) = -f(v, u).
- (C) There are two special vertices: (i) the source vertex *s* (all flow starts from the source), and the sink vertex *t* (all the flow ends in the sink).
- (D) Conservation of flow: For any vertex $u \in V \setminus \{s, t\}$, we have $\sum_{v \in V} f(u, v) = 0$.

(Namely, for any internal node, all the flow that flows into a vertex leaves this vertex.)

The amount of flow (or just *flow*) of f, called the *value* of f, is $|f| = \sum_{v \in V} f(s, v)$.

Note, that a flow on edge can be negative (i.e., there is a positive flow flowing on this edge in the other direction).

Problem 12.1.3 (Maximum flow.) Given a network G find the *maximum flow* in G. Namely, compute a legal flow f such that |f| is maximized.

12.2 Some properties of flows, max flows, and residual networks

For two sets $X, Y \subseteq V$, let $f(X, Y) = \sum_{x \in X, y \in Y} f(x, y)$. We will slightly abuse the notations and refer to $f(\{v\}, S)$ by f(v, S), where $v \in V(G)$.

Observation 12.2.1 |f| = f(s, V).

Lemma 12.2.2 For a flow f, the following properties holds:

- (i) $\forall u \in V(G)$ we have f(u, u) = 0,
- (ii) $\forall X \subseteq V$ we have f(X, X) = 0,

²This law for electric circuits is known as Kirchhoff's Current Law.

- (iii) $\forall X, Y \subseteq V$ we have f(X, Y) = -f(Y, X),
- (iv) $\forall X, Y, Z \subseteq V$ such that $X \cap Y = \emptyset$ we have that $f(X \cup Y, Z) = f(X, Z) + f(Y, Z)$ and $f(Z, X \cup Y) = f(Z, X) + f(Z, Y)$.
- (v) For all $u \in V \setminus \{s, t\}$, we have f(u, V) = f(V, u) = 0.

Proof: Property (i) holds since $(u \to u)$ it not an edge in the graph, and as such its flow is zero. As for property (ii), we have

$$f(X,X) = \sum_{\{u,v\} \subseteq X, u \neq v} (f(u,v) + f(v,u)) + \sum_{u \in X} f(u,u) = \sum_{\{u,v\} \subseteq X, u \neq v} (f(u,v) - f(u,v)) + \sum_{u \in X} 0 = 0,$$

by the anti-symmetry property of flow (Definition 12.1.2 (B)).

Property (iii) holds immediately by the anti-symmetry of flow, as $f(X, Y) = \sum_{x \in X, y \in Y} f(x, y) = -\sum_{x \in X, y \in Y} f(y, x) = -f(Y, X)$.

(iv) This case follows immediately from definition.

Finally (v) is just a restatement of the conservation of flow property.

Claim 12.2.3 |f| = f(V, t).

Proof: We have:

$$|f| = f(s, V) = f(V \setminus (V \setminus \{s\}), V)$$

$$= f(V, V) - f(V \setminus \{s\}, V)$$

$$= -f(V \setminus \{s\}, V) = f(V, V \setminus \{s\})$$

$$= f(V, t) + f(V, V \setminus \{s, t\})$$

$$= f(V, t) + \sum_{u \in V \setminus \{s, t\}} f(V, u)$$

$$= f(V, t) + \sum_{u \in V \setminus \{s, t\}} 0$$

$$= f(V, t),$$

since f(V, V) = 0 by Lemma 12.2.2 (i) and f(V, u) = 0 by Lemma 12.2.2 (iv).

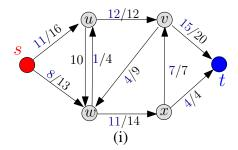
Definition 12.2.4 Given capacity c and flow f, the **residual capacity** of an edge $(u \rightarrow v)$ is

$$c_f(u, v) = c(u, v) - f(u, v).$$

Intuitively, the residual capacity $c_f(u, v)$ on an edge $(u \to v)$ is the amount of unused capacity on $(u \to v)$. We can next construct a graph with all edges that are not being fully used by f, and as such can serve to improve f.

Definition 12.2.5 Given f, G = (V, E) and c, as above, the **residual graph** (or **residual network**) of G and f is the graph $G_f = (V, E_f)$ where

$$E_f = \left\{ (u, v) \in V \times V \middle| c_f(u, v) > 0 \right\}.$$



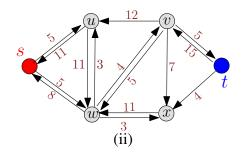


Figure 12.1: (i) A flow network, and (ii) the resulting residual network. Note, that f(u, w) = -f(w, u) = -1 and as such $c_f(u, w) = 10 - (-1) = 11$.

Note, that by the definition of E_f , it might be that an edge $(u \to v)$ that appears in E might induce two edges in E_f . Indeed, consider an edge $(u \to v)$ such that f(u, v) < c(u, v) and $(v \to u)$ is not an edge of G. Clearly, $c_f(u, v) = c(u, v) - f(u, v) > 0$ and $(u \to v) \in E_f$. Also,

$$c_f(v, u) = c(v, u) - f(v, u) = 0 - (-f(u, v)) = f(u, v),$$

since c(v, u) = 0 as $(v \to u)$ is not an edge of G. As such, $(v \to u) \in E_f$. This just states that we can always reduce the flow on the edge $(u \to v)$ and this is interpreted as pushing flow on the edge $(v \to u)$. See Figure 12.1 for an example of a residual network.

Since every edge of G induces at most two edges in G_f , it follows that G_f has at most twice the number of edges of G; formally, $|E_f| \le 2|E|$.

Lemma 12.2.6 Given a flow f defined over a network G, then the residual network G_f together with c_f form a flow network.

Proof: One just need to verify that $c_f(\cdot)$ is always a non-negative function, which is true by the definition of E_f .

The following lemma testifies that we can improve a flow f on G by finding a any legal flow h in the residual netowrk G_f .

Lemma 12.2.7 Given a flow network G(V, E), a flow f in G, and h be a flow in G_f , where G_f is the residual network of f. Then f + h is a (legal) flow in G and its capacity is |f + h| = |f| + |h|.

Proof: By definition, we have (f + h)(u, v) = f(u, v) + h(u, v) and thus (f + h)(X, Y) = f(X, Y) + h(X, Y). We just need to verify that f + h is a legal flow, by verifying the properties required to it by Definition 12.1.2.

Anti symmetry holds since (f + h)(u, v) = f(u, v) + h(u, v) = -f(v, u) - h(v, u) = -(f + h)(v, u). Next, we verify that the flow f + h is bounded by capacity. Indeed,

$$(f+h)(u,v) \leq f(u,v) + h(u,v) \leq f(u,v) + c_f(u,v) = f(u,v) + (c(u,v) - f(u,v)) = c(u,v).$$

For $u \in V - s - t$ we have (f + h)(u, V) = f(u, V) + h(u, V) = 0 + 0 = 0 and as such f + h comply with the conservation of flow requirement.

Finally, the total flow is

$$|f + h| = (f + h)(s, V) = f(s, V) + h(s, V) = |f| + |h|$$
.

Definition 12.2.8 For G and a flow f, a path p in G_f between s and t is an augmenting path.

Note, that all the edges of p has positive capacity in G_f , since otherwise (by definition) they would not appear in E_f . As such, given a flow f and an augmenting path p, we can improve f by pushing a positive amount of flow along the augmenting path p. An augmenting path is depicted on the right, for the network flow of Figure 12.1.

Definition 12.2.9 For an augmenting path p let $c_f(p)$ be the maximum amount of flow we can push through p. We call $c_f(p)$ the **residual capacity** of p. Formally,

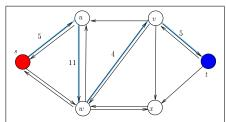


Figure 12.2: An augmenting path for the flow of Figure 12.1.

$$c_f(p) = \min_{(u \to v) \in p} c_f(u, v).$$

We can now define a flow that realizes the flow along p. Indeed:

$$f_p(u, v) = \begin{cases} c_f(p) \\ -c_f(p) \\ 0 \end{cases}$$

$$f_p(u,v) = \left\{ \begin{array}{ll} c_f(p) & \text{if } (u \to v) \text{ is in } p \\ -c_f(p) & \text{if } (v \to u) \text{ is in } p \\ 0 & \text{otherwise.} \end{array} \right.$$

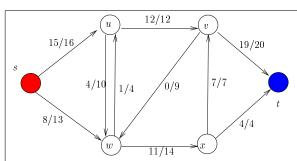


Figure 12.3: The flow resulting from applying the residual flow f_p of the path p of Figure 12.2 to the flow of Figure 12.1.

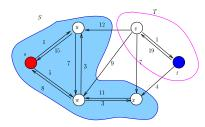
Lemma 12.2.10 For an augmenting path p, the flow f_p is a flow in G_f and $|f_p| = c_f(p) > 0$.

We can now use such a path to get a larger flow:

Lemma 12.2.11 *Let f be a flow, and let p be an* augmenting path for f. Then $f + f_p$ is a "better" flow. Namely, $|f + f_p| = |f| + |f_p| > |f|$.

Namely, $f + f_p$ is flow with larger value than f. Consider the flow in Figure 12.3.

Can we continue improving it? Well, if you inspect the residual network of this flow, depicted on the right. Observe that s is disconnected from t in this residual network. So, we are unable to push any more flow. Namely, we found a solution which is a local maximum solution for network flow. But is that a global maximum? Is this the maximum flow we are looking for?



The Ford-Fulkerson method 12.3

```
Ford_Fulkerson(G, c)

begin

f \leftarrow \text{Zero flow on G}

while (G<sub>f</sub> has augmenting path p) do

(* Recompute G<sub>f</sub> for this check *)

f \leftarrow f + f_p

return f

end
```

Given a network G with capacity constraints c, the above discussion suggest a simple and natural method to compute a maximum flow. This is known as the *Ford-Fulkerson* method for computing maximum flow, and is depicted on the left, we will refer to it as the **Ford_Fulkerson** method.

It is unclear that this method (and the reason we do not refer to it as an algorithm) terminates and reaches the global maximum flow. We address these problems shortly.

12.4 On maximum flows

We need several natural concepts.

Definition 12.4.1 A *directed cut* (S, T) in a flow network G = (V, E) is a partition of V into S and T = V - S, such that $S \in S$ and $S \in T$. We usually will refer to a directed cut as just being a *cut*.

The net *flow of* f *across a cut* (S, T) is $f(S, T) = \sum_{s \in S, t \in T} f(s, t)$.

The *capacity* of (S, T) is $c(S, T) = \sum_{s \in S, t \in T} c(s, t)$.

The *minimum cut* is the cut in G with the minimum capacity.

Lemma 12.4.2 Let G, f, s, t be as above, and let (S,T) be a cut of G. Then f(S,T) = |f|.

Proof: We have

$$f(S,T) = f(S,V) - f(S,S) = f(S,V) = f(S,V) + f(S-S,V) = f(S,V) = |f|,$$

since $T = V \setminus S$, and $f(S - s, V) = \sum_{u \in S - s} f(u, V) = 0$ by Lemma 12.2.2 (v) (note that u can not be t as $t \in T$).

Claim 12.4.3 The flow in a network is upper bounded by the capacity of any cut (S,T) in G.

Proof: Consider a cut (S,T). We have $|f| = f(S,T) = \sum_{u \in S, v \in T} f(u,v) \le \sum_{u \in S, v \in T} c(u,v) = c(S,T)$.

In particular, the maximum flow is bounded by the capacity of the minimum cut. Surprisingly, the maximum flow is exactly the value of the minimum cut.

Theorem 12.4.4 (Max-flow min-cut theorem.) If f is a flow in a flow network G = (V, E) with source s and sink t, then the following conditions are equivalent:

- (A) f is a maximum flow in G
- (B) The residual network G_f contains no augmenting paths.
- (C) |f| = c(S, T) for some cut (S, T) of G. And (S, T) is a minimum cut in G.

Proof: (A) \Rightarrow (B): By contradiction. If there was an augmenting path p then $c_f(p) > 0$, and we can generate a new flow $f + f_p$, such that $|f + f_p| = |f| + c_f(p) > |f|$. A contradiction as f is a maximum flow.

(B) \Rightarrow (C): Well, it must be that s and t are disconnected in G_t . Let

$$S = \left\{ v \mid Exists \ a \ path \ between \ s \ and \ v \ in \ G_f \right\}$$

and $T = V \setminus S$. We have that $s \in S$, $t \in T$, and for any $u \in S$ and $v \in T$ we have f(u, v) = c(u, v). Indeed, if there were $u \in S$ and $v \in T$ such that f(u, v) < c(u, v) then $(u \to v) \in E_f$, and v would be reachable from s in G_f , contradicting the construction of T.

This implies that |f| = f(S,T) = c(S,T). The cut (S,T) must be a minimum cut, because otherwise there would be cut (S',T') with smaller capacity c(S',T') < c(S,T) = f(S,T) = |f|, On the other hand, by Lemma 12.4.3, we have $|f| = f(S',T') \le c(S',T')$. A contradiction.

(C) \Rightarrow (A) Well, for any cut (U, V), we know that $|f| \le c(U, V)$. This implies that if |f| = c(S, T) then the flow can not be any larger, and it is thus a maximum flow.

The above max-flow min-cut theorem implies that if **Ford_Fulkerson** terminates, then it had computed the maximum flow. What is still allusive is showing that the **Ford_Fulkerson** method always terminates. This turns out to be correct only if we are careful about the way we pick the augmenting path.