Algorithms & Models of Computation

CS/ECE 374, Fall 2017

Graph Search

Lecture 15

Thursday, October 19, 2017

Sariel Har-Peled (UIUC)

CS374

Fall 2017

Part I

Graph Basics

Sariei Har-Peled (UIUC

CS374

Fall

2017 2 / 50

Why Graphs?

- Graphs help model networks which are ubiquitous: transportation networks (rail, roads, airways), social networks (interpersonal relationships), information networks (web page links), and many problems that don't even look like graph problems.
- ② Fundamental objects in Computer Science, Optimization, Combinatorics
- Many important and useful optimization problems are graph problems
- Graph theory: elegant, fun and deep mathematics

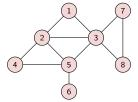
Graph

Definition

An undirected (simple) graph

G = (V, E) is a 2-tuple:

- V is a set of vertices (also referred to as nodes/points)
- ② E is a set of edges where each edge $e \in E$ is a set of the form $\{u, v\}$ with $u, v \in V$ and $u \neq v$.



Example

In figure, G = (V, E) where $V = \{1, 2, 3, 4, 5, 6, 7, 8\}$ and $E = \{\{1, 2\}, \{1, 3\}, \{2, 3\}, \{2, 4\}, \{2, 5\}, \{3, 5\}, \{3, 7\}, \{3, 8\}, \{4, 5\}, \{5, 6\}, \{7, 8\}\}.$

Sariel Har-Peled (UIUC)

CS374

Fall 2017

Example: Modeling Problems as Search

State Space Search

Many search problems can be modeled as search on a graph. The trick is figuring out what the vertices and edges are.

Missionaries and Cannibals

- Three missionaries, three cannibals, one boat, one river
- Boat carries two people, must have at least one person
- Must all get across
- At no time can cannibals outnumber missionaries

How is this a graph search problem? What are the vertices? What are the edges?

Sariel Har-Peled (UIUC)

CS374

5

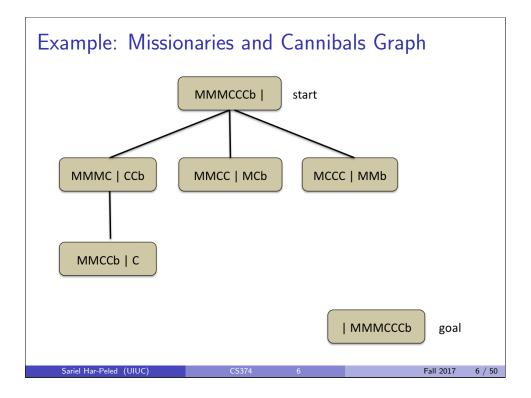
Fall 2017 5 / 50

Notation and Convention

Notation

An edge in an undirected graphs is an *unordered* pair of nodes and hence it is a set. Conventionally we use (u, v) for $\{u, v\}$ when it is clear from the context that the graph is undirected.

- **1** u and v are the end points of an edge $\{u, v\}$
- Multi-graphs allow
 - loops which are edges with the same node appearing as both end points
 - @ multi-edges: different edges between same pairs of nodes
- 1 In this class we will assume that a graph is a simple graph unless explicitly stated otherwise.



Graph Representation I

Adjacency Matrix

Represent G = (V, E) with n vertices and m edges using a $n \times n$ adjacency matrix A where

- A[i,j] = A[j,i] = 1 if $\{i,j\} \in E$ and A[i,j] = A[j,i] = 0 if $\{i,j\} \notin E$.
- ② Advantage: can check if $\{i,j\} \in E$ in O(1) time
- ullet Disadvantage: needs $\Omega(n^2)$ space even when $m \ll n^2$

ariel Har-Peled (UIUC) CS374 7 Fall 2017 7 / 50 Sariel Har-Peled (UIUC) CS374 8 Fall 2017 8 / 5

Graph Representation II

Adjacency Lists

Represent G = (V, E) with n vertices and m edges using adjacency lists:

- For each $u \in V$, $Adj(u) = \{v \mid \{u, v\} \in E\}$, that is neighbors of u. Sometimes Adj(u) is the list of edges incident to u.
- ② Advantage: space is O(m + n)
- ullet Disadvantage: cannot "easily" determine in O(1) time whether $\{i,j\}\in {\mathcal E}$
 - lacktriangledown By sorting each list, one can achieve $O(\log n)$ time
 - $oldsymbol{0}$ By hashing "appropriately", one can achieve O(1) time

Note: In this class we will assume that by default, graphs are represented using plain vanilla (unsorted) adjacency lists.

Sariel Har-Peled (UIUC)

CS374

9

Fall 2

II 2017 9 / 5

A Concrete Representation

- Assume vertices are numbered arbitrarily as $\{1, 2, \dots, n\}$.
- Edges are numbered arbitrarily as $\{1, 2, \ldots, m\}$.
- Edges stored in an array/list of size m. E[j] is jth edge with info on end points which are integers in range 1 to n.
- Array Adj of size n for adjacency lists. Adj[i] points to adjacency list of vertex i. Adj[i] is a list of edge indices in range 1 to m.

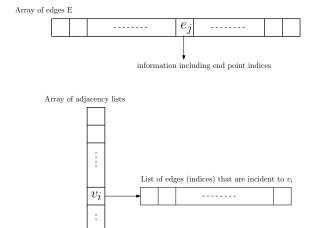
Sariel Har-Peled (UIUC)

CS374

10

2017 10 / 5

A Concrete Representation



A Concrete Representation: Advantages

- Edges are explicitly represented/numbered. Scanning/processing all edges easy to do.
- Representation easily supports multigraphs including self-loops.
- Explicit numbering of vertices and edges allows use of arrays: O(1)-time operations are easy to understand.
- Can also implement via pointer based lists for certain dynamic graph settings.

Sariel Har-Peled (UIUC) CS374 12 Fall 2017 12 / 5

Part II

Connectivity

Sariel Har-Peled (UIUC)

CS374

13

2017 13 / 5

Connectivity

Given a graph G = (V, E):

- path: sequence of distinct vertices v_1, v_2, \ldots, v_k such that $\{v_i, v_{i+1}\} \in E$ for $1 \le i \le k-1$. The length of the path is k-1 (the number of edges in the path) and the path is from v_1 to v_k . Note: a single vertex u is a path of length 0.
- eycle: sequence of distinct vertices v_1, v_2, \ldots, v_k such that $\{v_i, v_{i+1}\} \in E$ for $1 \le i \le k-1$ and $\{v_1, v_k\} \in E$. Single vertex not a cycle according to this definition.

 Caveat: Some times people use the term cycle to also allow vertices to be repeated; we will use the term tour.
- **3** A vertex u is connected to v if there is a path from u to v.
- **1** The connected component of u, con(u), is the set of all vertices connected to u. Is $u \in con(u)$?

Sariel Har-Peled (UIUC

CS374

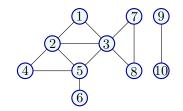
14

1 2017 14 / 50

Connectivity contd

Define a relation C on $V \times V$ as uCv if u is connected to v

- In undirected graphs, connectivity is a reflexive, symmetric, and transitive relation. Connected components are the equivalence classes.
- Graph is connected if only one connected component.



Connectivity Problems

Algorithmic Problems

- **①** Given graph G and nodes u and v, is u connected to v?
- ② Given G and node u, find all nodes that are connected to u.
- \odot Find all connected components of G.

Can be accomplished in O(m + n) time using BFS or DFS. BFS and DFS are refinements of a basic search procedure which is good to understand on its own.

Sariel Har-Peled (IIIIIC)

CS374

Fall 2017 1

Basic Graph Search in Undirected Graphs

```
Given G = (V, E) and vertex u \in V. Let n = |V|.
```

```
Explore(G,u):
    Visited[1..n] ← FALSE
    // ToExplore, S: Lists
    Add u to ToExplore and to S
    Visited[u] ← TRUE
    while (ToExplore is non-empty) do
        Remove node x from ToExplore
        for each edge xy in Adj(x) do
        if (Visited[y] = FALSE)
            Visited[y] ← TRUE
            Add y to ToExplore
            Add y to S
        Output S
```

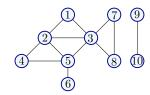
Sariel Har-Peled (UIUC)

CS374

17

1 2017 17 / 5

Example



Sariel Har-Peled (UIUC

S374

18

2017 18 / 50

Properties of Basic Search

Proposition

Explore(G, u) terminates with S = con(u).

Proof Sketch.

- Once Visited[i] is set to TRUE it never changes. Hence a node is added only once to ToExplore. Thus algorithm terminates in at most n iterations of while loop.
- By induction on iterations, can show $v \in S \Rightarrow v \in \text{con}(u)$
- Since each node $v \in S$ was in **ToExplore** and was explored, no edges in G leave S. Hence no node in V S is in con(u).
- Thus S = con(u) at termination.

Properties of Basic Search

Proposition

Explore(G, u) terminates in O(m + n) time.

Proof: easy exercise

BFS and **DFS** are special case of BasicSearch.

- Breadth First Search (BFS): use queue data structure to implementing the list ToExplore
- Depth First Search (DFS): use stack data structure to implement the list ToExplore

ariel Har-Peled (UIUC) CS374 19 Fall 2017 19 / 50

Sariel Har-Peled (UIUC)

CS374

Fall 2017

Search Tree

One can create a natural search tree T rooted at u during search.

```
Explore(G,u):
    array Visited[1..n]
    Initialize: Visited[i] ← FALSE for i = 1,...,n
    List: ToExplore, S
    Add u to ToExplore and to S, Visited[u] ← TRUE
    Make tree T with root as u
    while (ToExplore is non-empty) do
        Remove node x from ToExplore
    for each edge (x,y) in Adj(x) do
        if (Visited[y] = FALSE)
            Visited[y] ← TRUE
            Add y to ToExplore
            Add y to S
            Add y to T with x as its parent
Output S
```

T is a spanning tree of con(u) rooted at u

Sariel Har-Peled (UIUC)

CS374

21

Fall 2017 21

Part III

Directed Graphs and Decomposition

Finding all connected components

Exercise: Modify Basic Search to find all connected components of a given graph G in O(m + n) time.

Directed Graphs

Definition

A directed graph G = (V, E) consists of

- set of vertices/nodes V and
- 2 a set of edges/arcs $E \subset V \times V$.



An edge is an *ordered* pair of vertices. (u, v) different from (v, u).

Sariel Har-Peled (UIUC) CS374 23 Fall 2017 23 / 50

Har-Peled (IIIIC) CS374 24

Examples of Directed Graphs

In many situations relationship between vertices is asymmetric:

- Road networks with one-way streets.
- ② Web-link graph: vertices are web-pages and there is an edge from page p to page p' if p has a link to p'. Web graphs used by Google with PageRank algorithm to rank pages.
- Open Dependency graphs in variety of applications: link from x to y if y depends on x. Make files for compiling programs.
- Program Analysis: functions/procedures are vertices and there is an edge from x to y if x calls y.

Sariel Har-Peled (UIUC)

CS374

25

2017 25 / 5

Directed Graph Representation

Graph G = (V, E) with n vertices and m edges:

- **1** Adjacency Matrix: $n \times n$ asymmetric matrix A. A[u, v] = 1 if $(u, v) \in E$ and A[u, v] = 0 if $(u, v) \notin E$. A[u, v] is not same as A[v, u].
- **2** Adjacency Lists: for each node u, Out(u) (also referred to as Adj(u)) and In(u) store out-going edges and in-coming edges from u.

Default representation is adjacency lists.

Sariel Har-Peled (UIUC

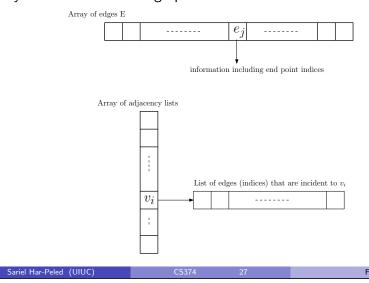
CS374

26

017 26 / 50

A Concrete Representation for Directed Graphs

Concrete representation discussed previously for undirected graphs easily extends to directed graphs.



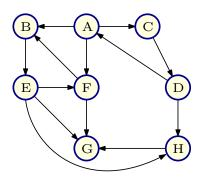
Directed Connectivity

Given a graph G = (V, E):

- A (directed) path is a sequence of distinct vertices v_1, v_2, \ldots, v_k such that $(v_i, v_{i+1}) \in E$ for $1 \le i \le k-1$. The length of the path is k-1 and the path is from v_1 to v_k . By convention, a single node u is a path of length 0.
- ② A **cycle** is a sequence of *distinct* vertices v_1, v_2, \ldots, v_k such that $(v_i, v_{i+1}) \in E$ for $1 \le i \le k-1$ and $(v_k, v_1) \in E$. By convention, a single node u is not a cycle.
- 3 A vertex u can reach v if there is a path from u to v. Alternatively v can be reached from u
- Let rch(u) be the set of all vertices reachable from u.

Connectivity contd

Asymmetricity: D can reach B but B cannot reach D



Questions:

- Is there a notion of connected components?
- We have a second to the sec

Sariel Har-Peled (UIUC)

.5374

29

Fall 2017

Connectivity and Strong Connected Components

Definition

Given a directed graph G, u is **strongly connected** to v if u can reach v and v can reach u. In other words $v \in \operatorname{rch}(u)$ and $u \in \operatorname{rch}(v)$.

Define relation C where uCv if u is (strongly) connected to v.

Proposition

C is an equivalence relation, that is reflexive, symmetric and transitive.

Equivalence classes of C: strong connected components of G. They partition the vertices of G.

SCC(u): strongly connected component containing u.

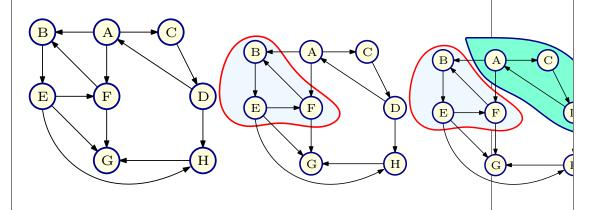
Sariel Har-Peled (UIUC)

374

30

II 2017 30 /

Strongly Connected Components: Example



Directed Graph Connectivity Problems

- Given G and nodes u and v, can u reach v?
- ② Given G and u, compute rch(u).
- § Given G and u, compute all v that can reach u, that is all v such that $u \in \operatorname{rch}(v)$.
- Find the strongly connected component containing node u, that is SCC(u).
- Is **G** strongly connected (a single strong component)?
- **6** Compute *all* strongly connected components of G.

 Sariel Har-Peled (UIUC)
 CS374
 32
 Fall 2017
 32 / 50

Basic Graph Search in Directed Graphs

Given G = (V, E) a directed graph and vertex $u \in V$. Let n = |V|.

```
Explore(G,u):
    array Visited[1..n]
    Initialize: Set Visited[i] ← FALSE for 1 ≤ i ≤ n
    List: ToExplore, S
    Add u to ToExplore and to S, Visited[u] ← TRUE
    Make tree T with root as u
    while (ToExplore is non-empty) do
        Remove node x from ToExplore
    for each edge (x,y) in Adj(x) do
        if (Visited[y] = FALSE)
            Visited[y] ← TRUE
            Add y to ToExplore
            Add y to S
            Add y to T with edge (x,y)
    Output S
```

Sariel Har-Peled (UIUC)

1

017 33 / 50

Properties of Basic Search

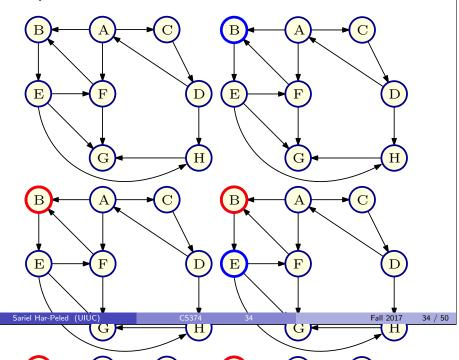
Proposition

Explore(G, u) terminates with $S = \operatorname{rch}(u)$.

Proof Sketch.

- Once Visited[i] is set to TRUE it never changes. Hence a node is added only once to ToExplore. Thus algorithm terminates in at most n iterations of while loop.
- By induction on iterations, can show $v \in S \Rightarrow v \in \operatorname{rch}(u)$
- Since each node v ∈ S was in ToExplore and was explored, no edges in G leave S. Hence no node in V − S is in rch(u).
 Caveat: In directed graphs edges can enter S.
- Thus S = rch(u) at termination.

Example



Properties of Basic Search

Proposition

Explore(G, u) terminates in O(m + n) time.

Proposition

T is a search tree rooted at u containing S with edges directed away from root to leaves.

Proof: easy exercises

BFS and DFS are special case of Basic Search.

- Breadth First Search (BFS): use queue data structure to implementing the list ToExplore
- Depth First Search (DFS): use stack data structure to implement the list ToExplore

Sariel Har-Peled (UIUC) CS374 36 Fall 20

Exercise

Prove the following:

Proposition

Let $S = \operatorname{rch}(u)$. There is no edge $(x, y) \in E$ where $x \in S$ and $y \notin S$.

Describe an example where $\operatorname{rch}(u) \neq V$ and there are edges from $V \setminus \operatorname{rch}(u)$ to $\operatorname{rch}(u)$.

Sariel Har-Peled (UIUC)

CS374

37

2017 37 / 50

Directed Graph Connectivity Problems

- Given G and nodes u and v, can u reach v?
- ② Given G and u, compute rch(u).
- **3** Given G and u, compute all v that can reach u, that is all v such that $u \in \operatorname{rch}(v)$.
- **9** Find the strongly connected component containing node u, that is SCC(u).
- **5** Is **G** strongly connected (a single strong component)?
- **6** Compute *all* strongly connected components of G.

First five problems can be solved in O(n + m) time by via Basic Search (or BFS/DFS). The last one can also be done in linear time but requires a rather clever DFS based algorithm.

Sariel Har-Peled (UIUC

^S37/I

38

017 38 / 50

Algorithms via Basic Search - I

- ① Given G and nodes u and v, can u reach v?
- ② Given G and u, compute rch(u).

Use Explore(G, u) to compute rch(u) in O(n + m) time.

Algorithms via Basic Search - II

• Given G and u, compute all v that can reach u, that is all v such that $u \in \operatorname{rch}(v)$. Naive: O(n(n+m))

Definition (Reverse graph.)

Given G = (V, E), G^{rev} is the graph with edge directions reversed $G^{rev} = (V, E')$ where $E' = \{(y, x) \mid (x, y) \in E\}$

Compute $\operatorname{rch}(u)$ in G^{rev} !

- Correctness: exercise
- **Quarter** Running time: O(n+m) to obtain G^{rev} from G and O(n+m) time to compute $\operatorname{rch}(u)$ via Basic Search. If both $\operatorname{Out}(v)$ and $\operatorname{In}(v)$ are available at each v then no need to explicitly compute G^{rev} . Can do $\operatorname{Explore}(G,u)$ in G^{rev} implicitly.

Sariel Har-Peled (UIUC) CS374 39 Fall 2017 39 / 5

Sariel Har-Peled (UIUC)

S374

Fall 2017 40 /

Algorithms via Basic Search - III

 $SCC(G, u) = \{v \mid u \text{ is strongly connected to } v\}$

• Find the strongly connected component containing node u. That is, compute SCC(G, u).

$$SCC(G, u) = rch(G, u) \cap rch(G^{rev}, u)$$

Hence, SCC(G, u) can be computed with Explore(G, u) and $Explore(G^{rev}, u)$. Total O(n + m) time.

Why can $\operatorname{rch}(G, u) \cap \operatorname{rch}(G^{rev}, u)$ be done in O(n) time?

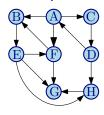
Sariel Har-Peled (UIUC)

CS374

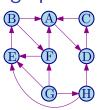
41

II 2017 41 /

I: Graph G and its reverse graph Grev



Graph G



Reverse graph G^{rev}

Sariel Har-Peled (UIUC)

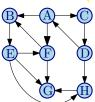
CS374

42

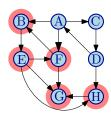
all 2017 42 / 5

II: Graph G a vertex F

.. and its reachable set (G, F)



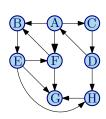
Graph G



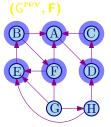
Reachable set of vertices from \boldsymbol{F}

III: Graph G a vertex F

.. and the set of vertices that can reach it in G:



Graph G



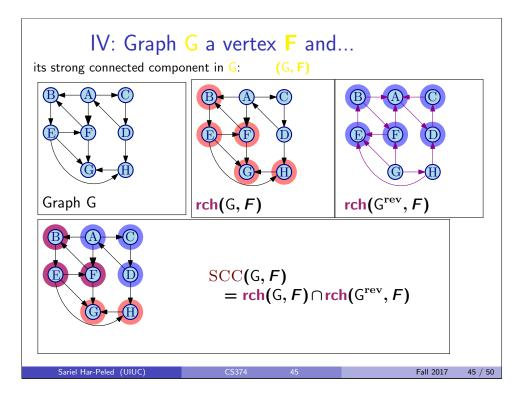
Set of vertices that can reach F, computed via **DFS** in the reverse graph G^{rev} .

Sariel Har-Peled (UIUC) CS374 43 Fall 2017 43 / 50

Sariel Har-Peled (UIUC)

CS374

Fall 2017



Algorithms via Basic Search - V

• Find all strongly connected components of **G**.

While G is not empty do
Pick arbitrary node ufind S = SCC(G, u)Remove S from G

Question: Why doesn't removing one strong connected components affect the other strong connected components?

Running time: O(n(n+m)).

Question: Can we do it in O(n + m) time?

Algorithms via Basic Search - IV

• Is **G** strongly connected?

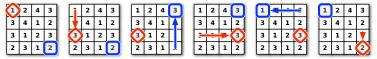
Pick arbitrary vertex u. Check if SCC(G, u) = V.

Sariel Har-Peled (UIUC) CS374 46 Fall 2017 46 /

Modeling Problems as Search

The following puzzle was invented by the infamous Mongolian puzzle-warrior Vidrach Itky Leda in the year 1473. The puzzle consists of an $n \times n$ grid of squares, where each square is labeled with a positive integer, and two tokens, one red and the other blue. The tokens always lie on distinct squares of the grid. The tokens start in the top left and bottom right corners of the grid; the goal of the puzzle is to swap the tokens.

In a single turn, you may move either token up, right, down, or left *by a distance determined by the other token*. For example, if the red token is on a square labeled 3, then you may move the blue token 3 steps up, 3 steps left, 3 steps right, or 3 steps down. However, you may not move a token off the grid or to the same square as the other token.



A five-move solution for a 4 × 4 Vidrach Itky Leda puzzle.

Describe and analyze an efficient algorithm that either returns the minimum number of moves required to solve a given Vidrach Itky Leda puzzle, or correctly reports that the puzzle has no solution. For example, given the puzzle above, your algorithm would return the number 5.

Sariel Har-Peled (UIUC) CS374 48 Fall 2017 48 / 50

Undirected vs Directed Connectivity

Consider following problem.

- Given undirected graph G = (V, E).
- Two subsets of nodes $R \subset V$ (red nodes) and $B \subset V$ (blue nodes). R and B non-empty.
- Describe linear-time algorithm to decide whether *every* red node can reach *every* blue node.

How does the problem differ in directed graphs?

riel Har-Peled (UIUC) CS374 49 Fall 2017 49 / 5

Undirected vs Directed Connectivity

Consider following problem.

- Given directed graph G = (V, E).
- ullet Two subsets of nodes $R\subset V$ (red nodes) and $B\subset V$ (blue nodes).
- Describe linear-time algorithm to decide whether *every* red node can be reached by *some* blue node.

Sariel Har-Peled (UIUC) CS374 50 Fall 2017 50 / 50