### CS 498ABD: Algorithms for Big Data

# **Graph Streaming and Sketching**

Lecture 19 Nov 5, 2020

### **Graphs**

- G = (V, E) is an undirected graph
- n = |V| and m = |E|
- Edges  $e_1, e_2, \ldots, e_m$  seen as a stream, n known

$$(5,2)$$
,  $(3,10)$ ,  $(1,11)$ , ...

### **Graphs**

- G = (V, E) is an undirected graph
- n = |V| and m = |E|
- Edges  $e_1, e_2, \ldots, e_m$  seen as a stream, n known

#### **Questions:**

- What graph problems can be solve with small space?
- Can we handle edge deletions?

# Semi-streaming Model

Lower bounds show that we require  $\Omega(n)$  memory

Assume we have  $\Theta(n)$  memory. About polylog per vertex of the graph

Can solve several interesting problems. Essentially reduce dense graphs to sparse graphs.

### Connectivity

- Is **G** connected? Output a spanning tree if it is.
- Output an MST of *G* in the weighted case.
- Is G k-edge connected?

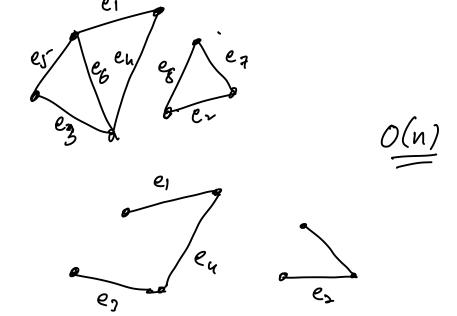
Chandra (UIUC) CS498ABD 4 Fall 2020 4 / 1

### **Basic Connectivity**

- Maintain spanning forest: need only O(n) edges
- When edge  $e_i = (u, v)$  arrives. If u and v are in different components add  $e_i$  to spanning forest. Otherwise discard  $e_i$ .

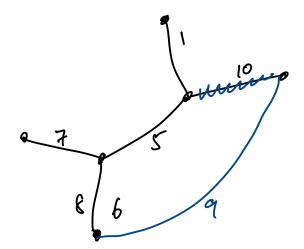
Cont to know at end of shearn if a is connected.

Chandra (UIUC) CS498ABD 5 Fall 2020 5 / 1



- Maintain spanning forest: need only O(n) edges
- When edge  $e_i = (u, v)$  arrives. If u and v are in different components add  $e_i$  to spanning forest.
- What if u and v are in same connected component?

Chandra (UIUC) CS498ABD 6 Fall 2020 6 / 1



- Maintain spanning forest: need only O(n) edges
- When edge  $e_i = (u, v)$  arrives. If u and v are in different components add  $e_i$  to spanning forest.
- What if u and v are in same connected component? Check cycle formed by adding e<sub>i</sub> and discard heaviest edge in cycle.

- Maintain spanning forest: need only O(n) edges
- When edge  $e_i = (u, v)$  arrives. If u and v are in different components add  $e_i$  to spanning forest.
- What if u and v are in same connected component? Check cycle formed by adding e<sub>i</sub> and discard heaviest edge in cycle.

**Exercise:** Prove that algorithm outputs an MST if *G* is connected.

Chandra (UIUC) CS498ABD 6 Fall 2020 6 / 1

- Maintain spanning forest: need only O(n) edges
- When edge  $e_i = (u, v)$  arrives. If u and v are in different components add  $e_i$  to spanning forest.
- What if u and v are in same connected component? Check cycle formed by adding e<sub>i</sub> and discard heaviest edge in cycle.

**Exercise:** Prove that algorithm outputs an MST if G is connected.

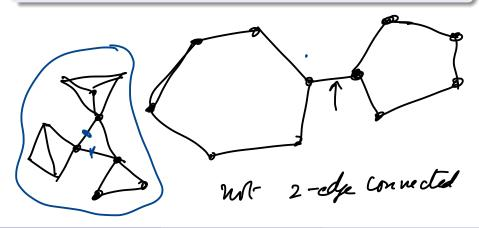
**Note:** we did not focus on time to process each edge in stream. Can use data structures to implement in  $O(\log n)$  time per operation.

Chandra (UIUC) CS498ABD 6 Fall 2020 6 / 1

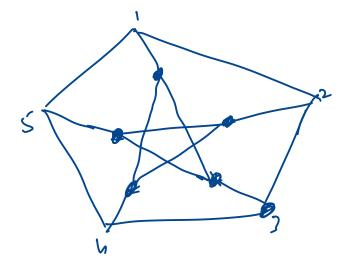
### k-edge-connectivity

#### **Definition**

A graph G = (V, E) is k-edge-connected if deleting any k - 1 edges still leaves a connected graph.



Chandra (UIUC) CS498ABD 7 Fall 2020 7 / 1




### *k*-edge-connectivity

#### **Definition**

A graph G = (V, E) is k-edge-connected if deleting any k - 1 edges still leaves a connected graph.

#### **Definition**

Given a graph G = (V, E) and  $S \subset V$ ,  $\delta(S)$  is the set of edges with exactly one end point in S.



### *k*-edge-connectivity

#### **Definition**

A graph G = (V, E) is k-edge-connected if deleting any k - 1 edges still leaves a connected graph.

#### **Definition**

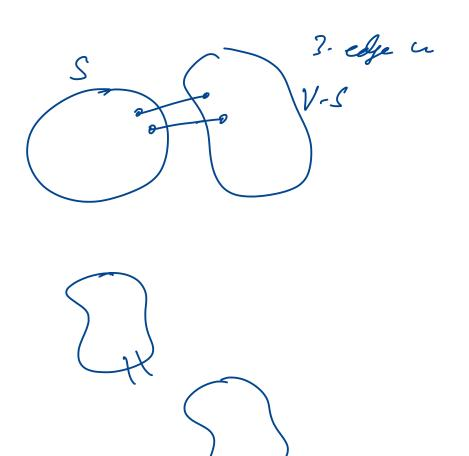
Given a graph G = (V, E) and  $S \subset V$ ,  $\delta(S)$  is the set of edges with exactly one end point in S.

#### Lemma

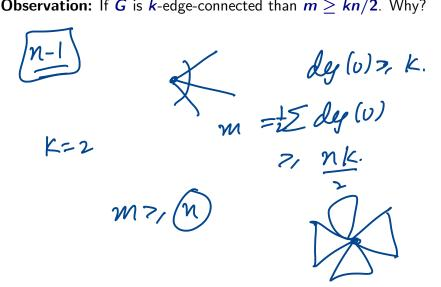
A graph **G** is **k**-edge connected iff  $|\delta(S)| \ge k$  for all  $S \subset V$ .



Chandra (UIUC) CS498ABD 7 Fall 2020 7 / 1



**Observation:** If **G** is **k**-edge-connected than m > kn/2. Why?



**Observation:** If G is k-edge-connected than  $m \ge \frac{kn/2}{2}$ . Why?

**Question:** Suppose G is edge-minimal k-edge-connected graph on n nodes. What is an upper bound on the number of edges?


Chandra (UIUC) CS498ABD 8 Fall 2020 8 / 1

**Observation:** If **G** is **k**-edge-connected than m > kn/2. Why?

**Question:** Suppose G is edge-minimal k-edge-connected graph on nnodes. What is an upper bound on the number of edges?

#### Theorem

An edge-minimal k-edge-connected graph on n nodes has at most k(n-1) edges.



$$(n-1)^{2} + n = (n-1) + \frac{n}{2}$$

CS498ABD

8 / 1

**Observation:** If G is k-edge-connected than  $m \ge kn/2$ . Why?

**Question:** Suppose G is edge-minimal k-edge-connected graph on n nodes. What is an upper bound on the number of edges?

#### **Theorem**

An edge-minimal k-edge-connected graph on n nodes has at most k(n-1) edges.

#### **Theorem**

Given a graph G finding the smallest 2-edge-connected subgraph is NP-Hard.

Chandra (UIUC) CS498ABD 8 Fall 2020 8 / 1

#### **Theorem**

An edge-minimal k-edge-connected graph on n nodes has at most k(n-1) edges.

Constructive proof via algorithm.

For 
$$i=1$$
 to  $k$  do Let  $F_i$  be a spanning forest in  $(V, E \setminus \cup_{j=1}^{i-1} F_j)$ 

Output  $H = (V, F_1 \cup F_2 \ldots \cup F_k)$ 

Areen =  $F_1$ Led =  $F_2$ Org. =  $F_3$ 

Claim: Et h is I edge connected

iff F1 is I edge connected

Claim: a is 2 edge connected

if FiVF, is 2 edge Connecti

Claim: a is I edge connected

iff F, VF, VF, is I edg...

#### **Theorem**

An edge-minimal k-edge-connected graph on n nodes has at most k(n-1) edges.

Constructive proof via algorithm.

For 
$$i=1$$
 to  $k$  do Let  $F_i$  be a spanning forest in  $(V,E\setminus \cup_{j=1}^{i-1}F_j)$  Output  $H=(V,F_1\cup F_2\ldots \cup F_k)$ 

Easy to see that H as at most k(n-1) edges.

#### Lemma

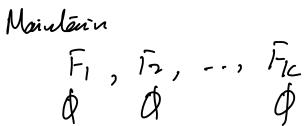
**H** is **k**-edge-connected if **G** is.

Chandra (UIUC) CS498ABD 9 Fall 2020 9 / 1

### Streaming setting

For 
$$i=1$$
 to  $k$  do Let  $F_i$  be a spanning forest in  $(V,E\setminus \cup_{j=1}^{i-1}F_j)$  Output  $H=(V,F_1\cup F_2\ldots \cup F_k)$ 

Algorithm can be implemented in streaming setting. How?

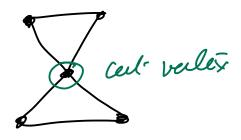


Chandra (UIUC) CS498ABD 10 Fall 2020 10 / 1

### **k**-node-connectivity

#### **Definition**

A graph G = (V, E) is k-node-connected (or k-vertex-connected) if deleting any k - 1 nodes leaves a connected graph.



### **k**-node-connectivity

#### **Definition**

A graph G=(V,E) is k-node-connected (or k-vertex-connected) if deleting any k-1 nodes leaves a connected graph.

#### **Theorem**

An edge-minimal k-edge-connected graph on n nodes has at most kn edges.

Above theorem is much more tricky than for the edge case.

See [Zelke] for references and streaming algorithm.

O(m+ Kn)

Chandra (UIUC) CS498ABD 11 Fall 2020 11 / 1

### Part I

# **Graph sketching for connectivity**

Chandra (UIUC) CS498ABD 12 Fall 2020 12 / 1

add ei, add add (u,v), add (u,w), deldi (u,v)

Stewil-

### **Graph sketching**

We saw previously that *linear* sketching on vectors x allows for several powerful applications including ability to handle deletions

Graph streaming with deletions: each token in stream is of the form  $(e, \Delta)$  where e is an edge and  $\Delta \in \{-1, 1\}$ .

Want to maintain a sketch/data structure of size O(n polylog(n))such that one can answer basic questions. Example: connectivity queries. polyly(d)

X E R

### Linear sketching recap

- Vector  $x \in \mathbb{R}^n$  that is updated one coordinate at a time.
- ullet Pick a sketch matrix  $M_r \in \mathbb{R}^{k \times n}$  and maintain sketch  $M_r x$  of dimension k
- The sketch matrix M<sub>r</sub> depends on a random string r and is implicitly defined and not explicitly stored. Assumption is that M<sub>r</sub>1<sub>i</sub> for vector 1<sub>i</sub> (which has 1 in i'th coordinate and 0 in all other entries) can be computed efficiently from r.
- When x is updated to  $x + \alpha \mathbf{1}_i$  we update sketch by  $\alpha M_r \mathbf{1}_i$ .

• Do postprocessing of 
$$M_{rx}$$
 $M \in \mathbb{R}^{k \times n}$ 
 $M = \mathbb{R}^{k \times n}$ 
 $M = \mathbb{R}^{k \times n}$ 

# $\ell_0$ sampling in turnstile model

 $||x||_0$  is number of non-zero coordinates (distinct elements)

 $\ell_0$ -sampling: output a non-zero coordinate of x near uniformly. Can be done with  $O(\log^2 n)$ -sized sketch

Note: allow positive and negative entries in x

$$(10, 1, 0, 0, 1, 0, 1, -1, 0, 0, 0)$$

# **Sketching for graphs**

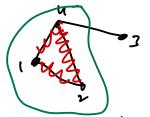
Consider vector  $f \in \mathbb{R}^{\binom{n}{2}}$  where  $f_i \in \{0,1\}$  indicating whether edge i in the complete graph on n nodes is in the graph or not.

Example: 
$$\begin{pmatrix} 0 \\ -1 \end{pmatrix}$$
  $\begin{pmatrix} -1 \\ -1 \end{pmatrix}$ 

aspli=3  $\binom{3}{2}$ 

Sketching f is not adequate for most graph applications. We need information about edges incident to each vertex.

For node v let  $f_v \in \mathbb{R}^{\binom{n}{2}}$  be a vector that only considers edges incident to v in the complete graph. Essentially the row of v in the adjacency matrix.



# **Sketching for graphs**

Consider vector  $f \in \mathbb{R}^{\binom{n}{2}}$  where  $f_i \in \{0,1\}$  indicating whether edge i in the complete graph on n nodes is in the graph or not.

#### Example:

Sketching f is not adequate for most graph applications. We need information about edges incident to each vertex.

For node v let  $f_v \in \mathbb{R}^{\binom{n}{2}}$  be a vector that only considers edges incident to v in the complete graph. Essentially the row of v in the adjacency matrix. Why use  $\binom{n}{2}$  dimensions?

### **Sketching for graphs**

Consider vector  $f \in \mathbb{R}^{\binom{n}{2}}$  where  $f_i \in \{0,1\}$  indicating whether edge i in the complete graph on n nodes is in the graph or not.

#### Example:

Sketching f is not adequate for most graph applications. We need information about edges incident to each vertex.

For node v let  $f_v \in \mathbb{R}^{\binom{n}{2}}$  be a vector that only considers edges incident to v in the complete graph. Essentially the row of v in the adjacency matrix. Why use  $\binom{n}{2}$  dimensions? To be able to use linear operations over different nodes.

We sketch each  $f_v$  using same sketch matrix M and this takes O(n polylog(n)) space.

## Sketching for graphs: connectivity

For connectivity the following specific representation is useful.

Assume wlog that V = [n]

Define vector  $a^{(i)}$  for node i of dimension  $\binom{n}{2}$  as follows:

- $a^{(i)}(\{k,j\}) = 0$  if  $i \neq k$  and  $i \neq j$  (edge is not incident to i)
- $a^{(i)}(\{k,j\}) = 1$  if i = k and i < j (edge is incident to i and neighbor has higher index)
- $a^{(i)}(\{k,j\}) = -1$  if i = j and k < i (edge is incident to i and neighbor has higher index)

#### Sketching for graphs: connectivity

For connectivity the following specific representation is useful.

Assume wlog that V = [n]

Define vector  $a^{(i)}$  for node i of dimension  $\binom{n}{2}$  as follows:

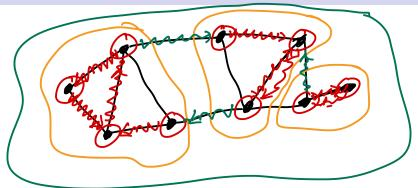
- $a^{(i)}(\{k,j\}) = 0$  if  $i \neq k$  and  $i \neq j$  (edge is not incident to i)
- $a^{(i)}(\{k,j\}) = 1$  if i = k and i < j (edge is incident to i and neighbor has higher index)
- $a^{(i)}(\{k,j\}) = -1$  if i = j and k < i (edge is incident to i and neighbor has higher index)

#### Lemma

Suppose  $S \subset [n]$  then  $\sum_{i \in S} a^{(i)}$  is the representation for the node obtained by contracting S into a single node.

Chandra (UIUC) CS498ABD 17 Fall 2020 17 / 1

# **Example**



## Connectivity using sketching

**Setting:** stream of edge updates  $(e_i, \Delta_i)$  where  $e_i$  specifies the end points and  $\Delta_i \in \{-1, 1\}$  (insert or delete). Strict turnstile.

Want to know if G is connected at end of stream and find a spanning tree

Want to use  $O(n \log^c n)$  space for some small c

## Offline algorithm

Consider following "parallel" algorithm for spanning tree computation similar to Bourouvka's algorithm for MST

- Start with each vertex in separate connected component
- In each round each connected component picks a single edge leaving it.
- All chosen edges added and connected components updated (equivalently shrink the connected components into a single node)
- Repeat until graph has a single connected component (or equivalently we have only one node)

## Offline algorithm

Consider following "parallel" algorithm for spanning tree computation similar to Bourouvka's algorithm for MST

- Start with each vertex in separate connected component
- In each round each connected component picks a single edge leaving it.
- All chosen edges added and connected components updated (equivalently shrink the connected components into a single node)
- Repeat until graph has a single connected component (or equivalently we have only one node)

Algorithm terminates in  $O(\log n)$  iterations.

Focus on implementing the first iteration of the offline algorithm.

- Pick a sketching matrix M and keep sketches of  $Ma^{(i)}$  for each  $i \in [n]$  while edges are seen in the stream. Note: each edge e = (i, j) updates  $a^{(i)}$  and  $a^{(j)}$ .
- After seeing all edges use  $\ell_0$  sampling from the sketch to pick a non-zero coordinate from  $a^{(i)}$  which corresponds to an edge incident to node i.

Sketch size is  $O(n \log^c n)$  to enable correctness of  $\ell_0$  sampling with high probability.

Focus on implementing the first iteration of the offline algorithm.

- Pick a sketching matrix M and keep sketches of  $Ma^{(i)}$  for each  $i \in [n]$  while edges are seen in the stream. Note: each edge e = (i, j) updates  $a^{(i)}$  and  $a^{(j)}$ .
- After seeing all edges use  $\ell_0$  sampling from the sketch to pick a non-zero coordinate from  $a^{(i)}$  which corresponds to an edge incident to node i.

Sketch size is  $O(n \log^c n)$  to enable correctness of  $\ell_0$  sampling with high probability.

We need to recurse after picking edges in first iteration and contract to create new contracted graph.

Focus on implementing the first iteration of the offline algorithm.

- Pick a sketching matrix M and keep sketches of  $Ma^{(i)}$  for each  $i \in [n]$  while edges are seen in the stream. Note: each edge e = (i, j) updates  $a^{(i)}$  and  $a^{(j)}$ .
- After seeing all edges use  $\ell_0$  sampling from the sketch to pick a non-zero coordinate from  $a^{(i)}$  which corresponds to an edge incident to node i.

Sketch size is  $O(n \log^c n)$  to enable correctness of  $\ell_0$  sampling with high probability.

We need to recurse after picking edges in first iteration and contract to create new contracted graph. But contracted graph depends on sketch and we cannot make another pass!

Chandra (UIUC) CS498ABD 21 Fall 2020 21 / 1

Focus on implementing the first iteration of the offline algorithm.

- Pick a sketching matrix M and keep sketches of  $Ma^{(i)}$  for each  $i \in [n]$  while edges are seen in the stream. Note: each edge e = (i, j) updates  $a^{(i)}$  and  $a^{(j)}$ .
- After seeing all edges use  $\ell_0$  sampling from the sketch to pick a non-zero coordinate from  $a^{(i)}$  which corresponds to an edge incident to node i.

Sketch size is  $O(n \log^c n)$  to enable correctness of  $\ell_0$  sampling with high probability.

We need to recurse after picking edges in first iteration and contract to create new contracted graph. But contracted graph depends on sketch and we cannot make another pass! Linearity to the rescue!

Implementing two iterations of the offline algorithm

- Pick independent sketching matrices  $M_1$  and  $M_2$  and keep sketches for  $M_1a^{(i)}$  and  $M_2a^{(i)}$  for each i as before
- Let H be contracted graph obtained by using  $M_1$  for first iteration
- Suppose S is a connected component that gets contracted to a node v. By lemma we have sketch for nodes in graph H!  $M_2 a^{(v)} = \sum_{i \in S} M_2 a^{(i)}.$

Implementing two iterations of the offline algorithm

- Pick independent sketching matrices  $M_1$  and  $M_2$  and keep sketches for  $M_1a^{(i)}$  and  $M_2a^{(i)}$  for each i as before
- Let H be contracted graph obtained by using  $M_1$  for first iteration
- Suppose S is a connected component that gets contracted to a node v. By lemma we have sketch for nodes in graph H!  $M_2 a^{(v)} = \sum_{i \in S} M_2 a^{(i)}.$

**Question:** Why do we need  $M_2$ ? Can we not use  $M_1$  itself?

Implementing the offline algorithm

- Pick independent sketching matrices  $M_1, M_2, \ldots, M_t$  where  $t = O(\log n)$  and keep sketches for  $M_j a^{(i)}$  for each node i and for each  $1 \le j \le t$ . Total space is  $O(n \log^c n)$  since  $t = O(\log n)$
- Use  $M_j$ , via linearity, for the contracted graph in iteration j to create graph for next iteration.

Chandra (UIUC) CS498ABD 23 Fall 2020 23 / 1

Implementing the offline algorithm

- Pick independent sketching matrices  $M_1, M_2, \ldots, M_t$  where  $t = O(\log n)$  and keep sketches for  $M_j a^{(i)}$  for each node i and for each  $1 \le j \le t$ . Total space is  $O(n \log^c n)$  since  $t = O(\log n)$
- Use  $M_j$ , via linearity, for the contracted graph in iteration j to create graph for next iteration.

Correctness requires that each iteration has high probability. Use union bound over iterations (since sketches are independent) and in each iteration use union bound over all vertices (using high probability of  $\ell_0$  sampling).